

Financial Results for FY2015

Mitsubishi Motors Corporation April 27, 2016



Improper conduct in fuel consumption testing on products manufactured by Mitsubishi Motors Corporation (MMC)

In connection with the fuel consumption testing data for the certification process submitted to the Ministry of Land, Infrastructure, Transport and Tourism, it was found that MMC conducted testing improperly.

We express our heartfelt deep apologies to all of our customers as well as those involved for this issue.

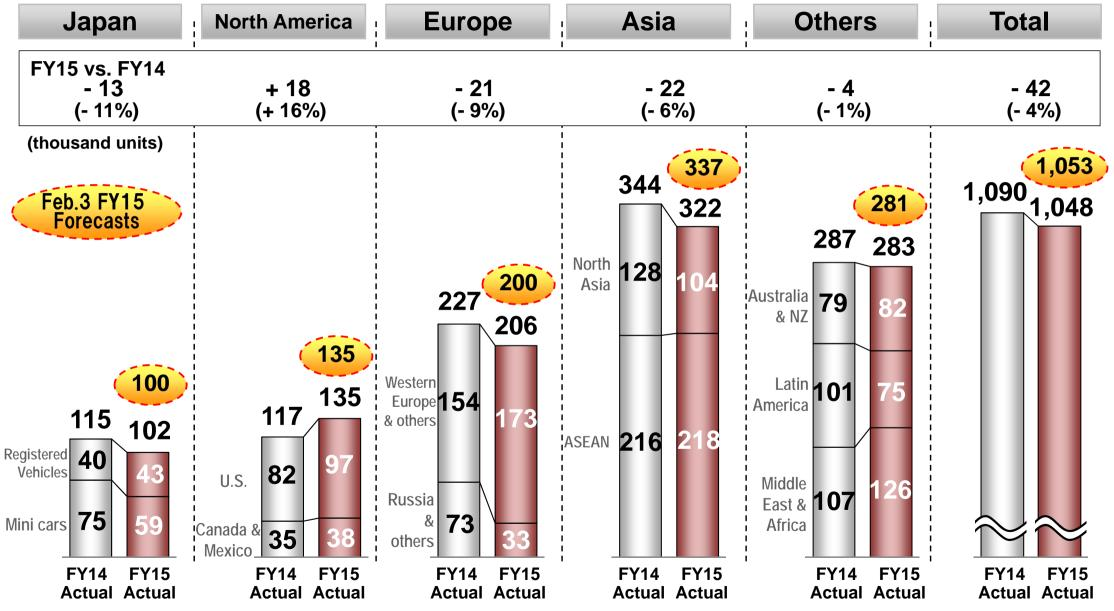


(billion	yen
----------	-----

						\	J = /			
	FY14 (Apr 2014-	FY15 (Apr 2015-	Increase/ Decrease		(Apr 2015- Decrease		(Apr 2015- Decrease	Feb. 3 FY15	Incre Decr	
	Mar 2015) Actual	Mar 2016) Actual	Amount	%	Forecast	Amount	%			
Net Sales	2,180.7	2,267.8	+87.1	+4%	2,260.0	+ 7.8	0%			
Operating Income (Margin)	135.9 (6.2%)	138.4 (6.1%)	+2.5	+2%	125.0 (5.5%)	+13.4	+11%			
Ordinary Income (Margin)	151.6 (7.0%)	141.0 (6.2%)	- 10.6	- 7%	130.0 (5.8%)	+11.0	+8%			
Net Income [×] (Margin)	118.2 (5.4%)	89.1 (3.9%)	- 29.1	- 25%	100.0 (4.4%)	- 10.9	- 11%			
* Net income attributable to owners of the Parent Extraordinary loss from terminating the production in the U.S. : 19.1 billion yen					2					

FY2015 Regional Sales Volume (Retail, vs. FY2014 Actual)

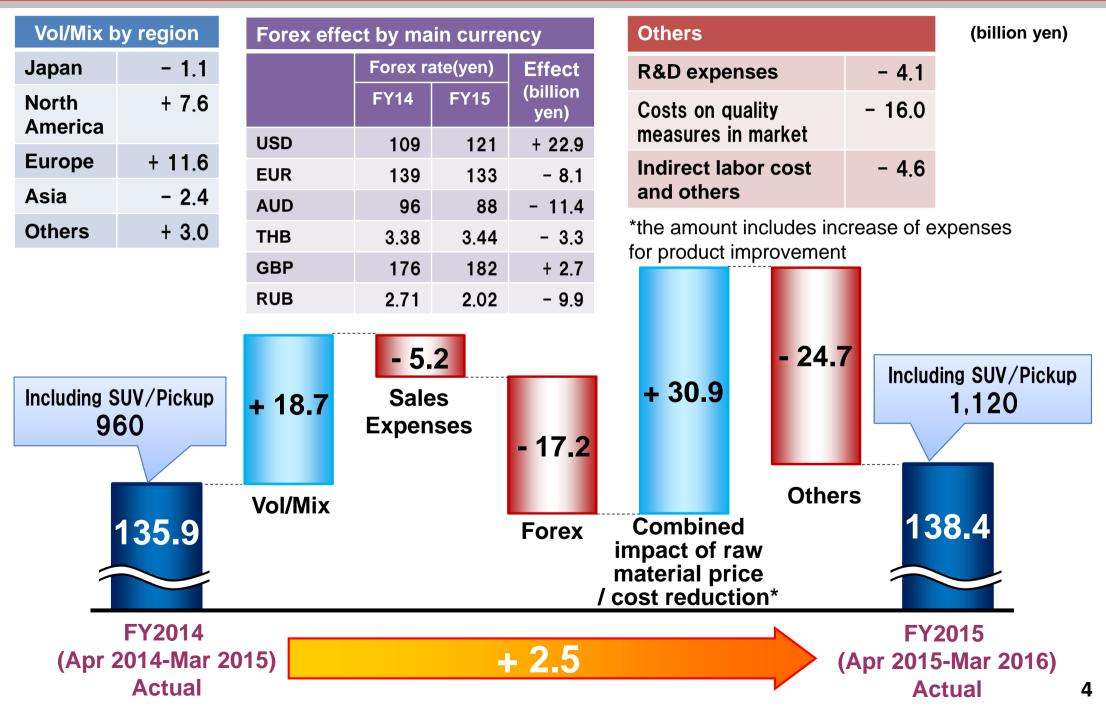




Note: Sales volume of FY2015 refers to preliminary results.

Analysis of Increase/Decrease of Operating Income (vs. FY2014)







\checkmark FY2016 forecast has not yet been determined.

✓ We will disclose information of FY2016 forecast as soon as it is available.



Appendix



(billion yen/ thousand units)

	FY15 1Q (Apr-Jun)	FY15 2Q (Jul-Sep)	FY15 3Q (Oct-Dec)	FY15 4Q (Jan-Mar)	FY15 Full year (Apr-Mar)
Net Sales	500.5	569.3	592.2	605.8	2,267.8
Operating Income	18.6	39.8	43.6	36.4	138.4
Ordinary Income	24.1	34.4	48.2	34.3	141.0
Net Income [*]	24.0	28.1	24.6	12.4	89.1
Sales Volume (retail)	262	259	266	261	1,048
Sales Volume (wholesale)	291	312	311	326	1,240
Forex Rate (yen)					
USD	121	122	121	118	121
EUR	133	136	133	129	133
AUD	94	90	86	84	88
THB	3.68	3.49	3.41	3.26	3.44

* Net income attributable to owners of the Parent

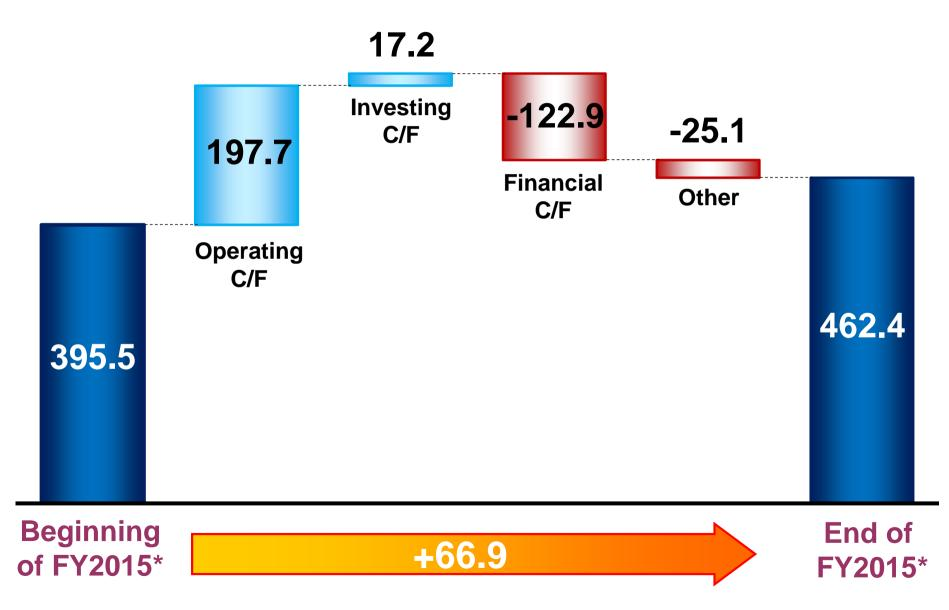


(billion yen)

	FY14 Actual	FY15 Actual	Increase/ Decrease	(Reference) Feb 3 FY15 Forecast	
Net Sales	2,180.7	2,267.8	+87.1	2,260.0	
- Japan	445.3	412.9	- 32.4	420.0	
- North America	275.8	324.8	+49.0	340.0	
- Europe	514.4	514.6	+0.2	500.0	
- Asia	424.5	482.6	+58.1	470.0	
- Others	520.7	532.9	+12.2	530.0	
Operating Income	135.9	138.4	+2.5	125.0	
- Japan	2.0	-2.4	- 4.4	0.0	
- North America	0.5	6.2	+5.7	12.0	
- Europe	39.1	22.1	- 17.0	19.0	
- Asia	56.6	74.9	+18.3	66.0	
- Others	37.7	37.6	- 0.1	28.0	







<u>*Cash and cash equivalents (Excluding time deposits with maturities greater than three months)</u>

Capital expenditure / Depreciation / R&D expense



(billion yen)

	FY14 (Apr 2014-Mar 2015) Actual	FY15 (Apr 2015- Mar 2016) Actual
Capital expenditure	68.0	69.0
(YoY)	(- 6%)	(+1%)
Depreciation	53.3	53.6
(YoY)	(+1%)	(+1%)
R&D expense	74.6	78.7
(YoY)	(+11%)	(+5%)



All statements herein, other than historical facts, contain forward-looking statements and are based on MMC's current forecasts, expectations, targets, plans, and evaluations. Any forecasted value is calculated or obtained based on certain assumptions. Forward-looking statements involve inherent risks and uncertainties.

A number of significant factors could therefore cause actual results to differ from those contained in any forward-looking statement. Significant risk factors include:

Feasibility of each target and initiative as laid out in this presentation;
Fluctuations in interest rates, exchange rates and oil prices;
Changes in laws, regulations and government policies; and
Regional and/or global socioeconomic changes.

Potential risks and uncertainties are not limited to the above and MMC is not under any obligation to update the information in this presentation to reflect any developments or events in the future.

If you are interested in investing in Mitsubishi Motors, you are requested to make a final investment decision at your own risk, taking the foregoing into consideration. Please note that neither Mitsubishi Motors nor any third party providing information shall be responsible for any damage you may suffer due to investment in Mitsubishi Motors based on the information shown in this presentation.

Drive@earth

MITSUBISHI MOTORS